

Apeer

YOU'RE HOME NOW



Close the door and take the day off your shoulders. Whatever life throws at you, it's all fine.

### YOU'RE HOME NOW



Sleep soundly with our Secured by Design police approved cylinder



YOU'RE HOME NOW





Our police-approved, 'secured by design' anti-bump, anti- drill, anti-pick and anti-snap Kitemarked cylinder lock barrels are fitted as standard to every Apeer door. And if that isn't enough to put off even the most determined criminal, our triple glazed, anti-tamper glazing system will.

# SECURED by design\*



**Locking System**Multi-point locking system is fitted as standard to reinforce the concept of safety in your home.



Steel Hinge Bolts
Steel hinge bolts secure the door to
the frame on Apeer70 only, protecting
against intruders.







Multi-point locking system





**Coupling Bar** Sidelights are coupled with aluminium bar for greater security, rigidity and stability.



**Glazing Units** Apeer70 doors have triple glazed units as standard.



**Apeer Traditonal Glazing System** Matching timber-effect raised mouldings fitted to the inside of the door and covers our reinforced, fully insulated toughened glazed units.



Yale Locking System 2 rollers, 3 hooks, 2 deadbolts and 1 latch, high security system protects your family from intruders.



Kitemark Cylinder Anti-bump, anti-drill, anti-pick and anti-snap Kitemarked cylinder lock barrels are fitted as standard.



Hinges Flag or butt hinges are fitted to Apeer70 doors to allow for adjustment.









Our low-maintenance, highly robust colour finish is designed to stay looking good year after year, both on the outside and on the inside. Choose the perfect colour for the exterior of your home and match it with the perfect colour for the inside.

### COLOUR by design







### **Colour Matching**

Our manufacturing process allows us the flexibility to colour match your complete door entrance system, inside and outside. Colour choices are not restricted to white frames, or to a white only finish on the inside.



### RAL/BS

For a bespoke colour finish simply bring along a RAL or BS colour reference.

### Standard Colour Range



Steel Blue (Renolit 5150-05-167)



Dark Red (Renolit 3081-05-167)



Rosewood (Cova 49186-011 Piedmont A)





Porcelain Blue BS20C33



Traffic Red (RAL 3020)



Pale Lime (BS12E51)



Oak (Cova 49158-011)



White (Halo System 10 Rustique 2 Smooth Frame Finish)



Apeer Cream 2 (Renolit Exofol PX 46835-101100)



Mandarin Orange (BS06E51)



Green Mist (BS12B17)



Light Blue (RAL 5012)



Burgundy (Renolit 3005-05-167)



Chartwell Green (Renolit 49246 - 101100)



Anthracite Grey (Renolit 49122-011)



Traffic Yellow (RAL 1023)



Traffic Purple (RAL 4006)



Orchid Pink (BS04C33)



Halo Foiled White (Halo System 10 Rustique 2 Renolit Exofol PX 02.20.91.000001-116801 Grained Frame Finish)



Dark Green (Renolit 6125-05-167)



Apeer Black 2 (Renolit Exofol MX 49116-101100)



Turquoise Blue (RAL 6033)



Pale Lilac (BS24C33)



Light Grey (Renolit 725105/167 -MXS0067

 $<sup>^{</sup>st}$  Metallic Colours are not available. There is an extra charge for Premium and RAL/BS colours.

Stay snug with double protection from draughts with our double rebate




YOU'RE



Apeer


Did you know that much like your washing machine or your fridge freezer, your front door can be energy rated too? So, when we created our flagship product the Apeer70, we used the very latest in design and materials to help keep the heat in and the cold out; creating one of the most energy efficient doors available.

### A-RATED by design



### **Double Rebate**

Apeer70's double rebate system adds additional draught protection by creating an internal secondary rebated seal.



### Triple Glazed\*

For better insulation every Apeer70 is equipped with toughened triple glazed units and Apeer44 with double glazed units. Glazed units are also available with Low E glass and can be gas filled to offer improved thermal performance.



Choose from either one of our two main formats - Apeer 70 and Apeer 44\*



YOU'RE HOME NOW



Apeer

Apeer may come in two formats, but the principles behind each remain the same. Whether you choose the 70mm thick, double rebate Apeer70, or the ingenuity of the 44mm thick, single rebate Apeer44, both perform exceptionally well in terms of energy efficiency, security and appearance.

### DIFFERENT by design

### Apeer 70

70mm of high density polyurethane foam, extra insulating double rebate, GRP inner frame, handmade triple glazed decorative units, double steel hinge bolts Kitemark version available, lifelike grain.


### Apeer 44

44mm of high density polyurethane foam, handmade double glazed Q Seal warm edge Super Spacer system, matched timber effect raised mouldings, flush fit, lifelike grain. (Apeer44 doors are not available in the contemporary style.)

<sup>\*</sup>Cutout shows Apeer70 on left and Apeer44 on right. The door codes featured in the brochure refer to Apeer70. For Apeer44 single rebate door codes change the code prefix to MO instead of AP, eg APA1 becomes MOA1.







### YOU'RE HOME NOW

## APEER 70 TRADITIONAL

Introducing our range of doors with traditional features and glass elements



### **APA** Apeer 70 Traditional



### **APA1 LO64**



See p84 for fused tile options.





APA3 LF549



**APA3 FT14**Fused tile and sandblasted design. See p84 for fused tile options



APA2 BO510



**APA2 B0500** 



APA2 LO21











APC2 GB Internal Georgian Bar.



APC3 BO501





### APG Apeer 70 Traditional



### **APG3 BO506**

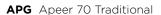
Please note the minimum sidelight width required for this bevel design to fit is 270mm



### APG3 FT31

Fused tile and sandblasted design. See p84 for fused tile options.







**APG3 BF502** 



APG3 FT25

Clear glass in sidelights and toplight. All sidelights are available with a decorative design to match the door glass or with clear/clear or clear/obscure glass. Sidelight design to match FT25 will depend on the sidelight width.







### **APL** Apeer 70 Traditional



APL2 LF517







### **APL** Apeer 70 Traditional





**APL2 BO500** 










APL2 LO64



### **APM** Apeer 70 Traditional



**APM2 BO500** 



APM2 LF515





### APM Apeer 70 Traditional



**APM2 FT14**Fused tile and sandblasted design See p84 for fused tile options.



APM2 LF549



**APM2 FT27** See p84 for fused tile options.



APM2 BO510





### **APS** Apeer 70 Traditional




**APS2 BF505** 



APS2 BF504





### APT Apeer 70 Traditional



### **APT2 BO506\***

\* Sidelight design to match B0506 will depend on the sidelight width.



### **APT2 BF502**



### APT Apeer 70 Traditional





APT2 LF547



APT2 BO7\*

Pic shows clear glass in sidelight. All sidelights are available with a decorative design to match the door glass or with clear/clear or clear/obscure glass.



APT2 FT27

Fused tile and sandblasted design See p84 for fused tile options.

Every effort has been made to reproduce the colour of our Apeer doors and the coloured film in the decorative glass designs. However, printing constraints will give rise to some colour deviation. All Apeer70 doors are triple glazed as standard. All Apeer44 doors are double glazed as standard. Please note the grain on the GRP Apeer door does not replicate the grain on the frames as it is a PVC foil.




 $<sup>^{\</sup>ast}$  Sidelight design to match B07 will depend on the sidelight width.





#### APY Apeer 70 Traditional




**APY2 BO7\*** 



APY2 LF35\*

\*Sidelight and toplight designs will depend on sidelight + toplight width and may vary from design shown





**BF571** Glue chip film design

## Lever Handles (Door only inc. frame)

#### Width

720mm - 1088mm

#### Height

Stepped Threshold: 2007 - 2247mm MDS25/80 Threshold: 2008 - 2248mm Low PVC Threshold: 2019 - 2259mm Full PVC Threshold: 2035 - 2275mm

# AV2 Lock (Door only inc. frame)

#### Width

722mm - 1088mm

#### Height

Stepped Threshold: 2017 - 2247mm MDS25/80 Threshold: 2018 - 2248mm Low PVC Threshold: 2029 - 2259mm Full PVC Threshold: 2045 - 2275mm

## Check Doorbuilder technical manual or website for full size details.



#### Slam Lock System

Contemporary pull handles and escutcheon plates are fitted with Slam Lock systems. APP4 doors can also be fitted with traditional lever handles and locking system.

The Slam Locking system is not available with split handle.

Letterboxes can be fitted to APP4 doors to the lower section of the door as standard.



**APP4 SB15**Sandblasted design with clear circles.



**APP4 FT50**Fused tile only, no sandblast in glass design



APP4
House number sandblasted
in top pane only. All other
panes are clear.



**APP4 BF571**Glue chip film design; see pic.

#### **NEW Style** Apeer 70 Traditional

The APTS36 and APTS37 doors are designed to capture the effervescence of the Dublin street scene in 1800's when chic new Georgian homes were being developed with strict architectural guidelines and residents personalised their homes with bright, colourful front doors. At that time, each building maintained the same uniform look and lacked any originality.

APTS36 and APTS37 are available in any colour combination from the standard and premium colour ranges. More glass designs coming soon!



**APTS36 FT82**Fused tile and sandblasted design



**APTS37 FT81**Fused tile and sandblasted design





#### **Stable Doors**

The Stable Door has all the security and style of a high quality double rebate Apeer70 door, but with a rustic look that's perfect for both contemporary and classic houses.



#### APG4 FT48

Fused tile and sandblasted design. See p84 for fused tile options.

#### Full uPVC Frame Threshold

Max frame 986 x 2273 sash 900 x 2187 Min frame 806 x 2033 sash 720 x 1947

#### Mobility Threshold (15mm)

Max frame 986 x 2250 sash 900 x 2187 Min frame 806 x 2010 sash 720 x 1947

#### Low uPVC FrameThreshold

Max frame 986 x 2257 sash 900 x 2187 Min frame 806 x 2017 sash 720 x 1947



<sup>\*</sup> Hinge bolts are not available on stable doors.



#### **Stable Doors**

The new Apeer Stable Door has all the security and style of a high quality double rebate Apeer70 door, and is now fully tongue and groove.



SD2 RG45 Tahoe Blue



SD36 Stippolite backing glass




**SDO No Glass** 



**SD37 Stippolite backing glass** 

<sup>\*</sup> Hinge bolts are not available on stable doors.





#### French-Style Double Doors

These striking French-Style Double Doors have all the security, energy efficiency and style of an Apeer70 door, only twice over. With a double rebate and the option of triple glazed units, you can create the perfect double doors for your home.





APA1

APY2 FT14





**Stepped Threshold**Max frame 1892w x 2247h
sash 900 x 2187
Min frame 1532w x 2007h
sash 720 x 1947

#### Full uPVC Frame Threshold

Max frame 1892w x 2273h sash 900 x 2187 Min frame 1532w x 2033h sash 720 x 1947

#### Low uPVC Frame Threshold

Max frame 1892w x 2257h sash 900 x 2187 Min frame 1532w x 2017h sash 720 x 1947

Check manual for APP4 double door sizes.

Double doors are available with most Apeer70 door styles.

APTS26, APTS29 and APTS21 are not available as double doors.

Double doors open inward only.





### YOU'RE HOME NOW

# APEER 70 CONTEMPORARY

Introducing our contemporary door styles with a range of glass designs and stainless steel furniture



Door: APTS2 Glass: RG45 Tahoe Blue



Door: APTS2 Glass: RG46 Elegance



Door: APTS2 Glass: RG47 Abstract



Door: APTS4 Glass: SB27



Door: APTS4

Glass: RG20 Tahoe Black

<sup>\*</sup> Please note there are restrictions on the sidelight options available for RG glass, see page 73 for more details. All APTS doors available with contemporary handles or traditional lever handles. \* Please note RG glass designs are only available as shown and cannot be changed by Apeer.





Door: APTS10 Glass: SB16



Door: APTS26 Glass: RG53 Symphony Letterbox not available on this style.



Glass: Satin Letterbox not available on this style.



Door: APTS13 Glass: SB18



Door: APTS24 Glass: FT55

<sup>\*</sup> Please note there are restrictions on the sidelight options available for RG glass, see page 73 for more details. All APTS doors available with contemporary handles or traditional lever handles. \* Please note RG glass designs are only available as shown and cannot be changed by Apeer.





Door: APTS35 Glass: FT43



Door: APTS11 Glass: SB20 Fully sandblast panes in upper and lower glass units and clear squares in the centre glass unit.



Door: APTS18 Glass: SB27



Door: APTS12 Glass: SB27



Door: APTS5 Glass: FT45



Door: APTS32 Glass: RG23 Murano Blue





Door: APTS19 Glass: RG17 Prairie



Door: APTS33 Glass: SB27 Letterbox not available on this style.



Door: APTS16 **Glass: RG21 Reflections** 



Door: APTS17 **Glass: Clear** 

- \* Please note there are restrictions on the sidelight options available for RG glass, see page 73 for more details. All APTS doors available with contemporary handles or traditional lever handles.
  \* Please note RG glass designs are only available as shown and cannot be changed by Apeer.





Door: APTS5 Glass: RG51 Bullseye



Door: APTS29 Glass: RG56 Tahoe Blue Letterbox not available on this style.



Door: APTS6 Glass: FT50 No sandblast.



Door: APTS6 Glass: RG18 Prairie



Door: APTS6 Glass: RG35 Reflections

<sup>\*</sup> Please note there are restrictions on the sidelight options available for RG glass, see page 73 for more details. All APTS doors available with contemporary handles or traditional lever handles. \* Please note RG glass designs are only available as shown and cannot be changed by Apeer.



Door: APTS34 Glass: SB27



Door: APTS31 Glass: Satin



Door: APTS21 Glass: Diamond Lead Letterbox not available on this style. Size of diamond: 100 x 150mm.



Door: APTS20 Glass: RG1 Simplicity



Door: APTS19 Glass: RG34 Abstract

<sup>\*</sup> Please note there are restrictions on the sidelight options available for RG glass, see page 73 for more details. All APTS doors available with contemporary handles or traditional lever handles.
\* Please note RG glass designs are only available as shown and cannot be changed by Apeer.





Door: APTS23 Glass: SB26 Fully Sandblast



Door: APTS22 Glass: RG62 Reflections



Door: APTS25 Glass: RG23 Murano Black



Door: APTS33\* Glass: RG20 Tahoe Black

\*Letterbox not available on this style



**Tahoe Black**Tahoe glass fused tile with a stainless steel surround.
See P72 for colour options.









Door: APTS28 Glass: RG20 Tahoe Purple



Door: APTS0



Door: APTS34 Glass: RG45 Tahoe Green

- \* Please note there are restrictions on the sidelight options available for RG glass, see page 73 for more details. All APTS doors available with contemporary handles or traditional lever handles.
  \* Please note RG glass designs are only available as shown and cannot be changed by Apeer.




## YOU'RE HOME NOW

# APEER 70

Silka is a collection of modern, smooth skin doors with a choice of contemporary furniture.



**Colour Range - Door Leaf**Colours are available to mix and match inside and out.







SFG0 SFG0 - With Lines



SFG1 - Stainless Steel Trim



SFG2 - Stainless Steel Trim



SFG5 - Stainless Steel Trim



SFG3 - Stainless Steel Trim



SFG6 - Stainless Steel Trim







SFG7 - Glass Trim

SFG8 - Glass Trim



SFG2 - With Lines and Stainless Steel Trim



SFG5 - With Lines and Stainless Steel Trim







SFG7 - With Lines and Glass Trim



SFG8 - With Lines and Glass Trim





## Waist high lock system

Above: shown with round escutcheon plate and Karcher lever handle.



Shown with round escutcheon plate and 1200mm bar handle.



Finger pull handle + round escutcheon plate. (thumbturn available).

#### **Handle options**

You can mix and match your handle choices meaning that you can have a different handle on the outside and inside of your door.

External view: Anthracite grey shown with round escutcheon plate and 1200mm bar handle on the outside.

Internal view: Light grey shown with round escutcheon plate and Karcher lever handle.

#### **Hinge Options.**

All Silka doors are available with a choice of flag and butt hinges.







Internal View





#### YOU'RE HOME NOW

# THE MODO COLLECTION

Introducing our modern doors with stainless steel trims with a range of glass designs and stainless steel furniture

## The Modo collection has all the security, durability and energy efficiency you've come to expect from an Apeer door.













**Sculptured Frame** 





Now with a choice of chamfered or sculptured frame

- Chamfered frame colours are limited to Black, Anthracite grey, Light grey, Cream or White.
- AMD20 + AMD21 are not available in White.
- Handle options for Modo doors with a chamfered frame are the same waist high options as Silka - see page 66 for more details.

AMD5

AMD6

AMD7









AMD9

AMD10

AMD11

AMD12

AMD20

All Modo doors excluding Double doors are available with lever handles or contemporary handles. Double doors are only available with lever handles.







**AMD9 ST61** in door; SB27 sandblast with clear border in sidelights and toplight.



AMD4 FT66



**AMD5 SB32** in door; SB27 sandblast with clear border in sidelights and toplight. SB32 glass design - clear leaves on a sandblasted background.











Not only do the steel glazing trims give a contemporary look on both sides of the door, they're also an added security feature.


AMD8 FT72



#### **Door Accessories**

To complement our Apeer doors, we offer a range of high quality door furniture and door hardware. All door accessories are covered by a four-year surface finish guarantee.

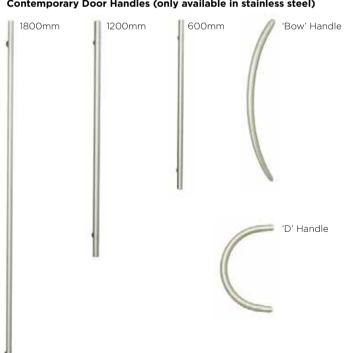
#### Classic Lever Handles (also available with split handle)



#### Classic Lever Pad Handles (with split handle)



#### Contemporary Door Handles (only available in stainless steel)



Contemporary handles are only compatible with Slam Locks.

#### **Escutcheon Plate**



Also available in brass

#### **Finger Pull**



Also available in brass

#### Karcher Lever handle



Available on most door styles and can be used internally with a bar handle externally.

In order to ensure the best quality accessories are used on Apeer doors, New World reserves the right to replace any of the above options as required. Hardware comes with manufacturer's warranty. Please note the high level slam lock is not suitable for all users and we recommend you check with your supplier before final order sign off.

#### Urn Knocker (Also available with spyhole)



Bronze



White Satin Silver



Antique Black Black



Bronze



Gold

Gold



Silver

Satin White

Scroll Knocker

Black



Antique Black



Black



Bronze



Chrome



Gold



Satin White Silver

#### **Contemporary Knocker**

Slimline Urn Knocker







Black



Bronze



Chrome

Chrome



Satin Silver



White

#### Lionshead



Antique Black



Black



Bronze



Chrome



Gold



Satin Silver



White

#### **Numerals**

Available in: Antique Black Black Bronze Chrome Gold Satin Silver White

#### **Bullring Knocker**



Antique Black



Black



Satin Silver



Gold



Chrome



Bronze

#### Letterbox









Bronze



Gold



Satin Silver





#### **Security Chain**



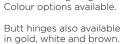
Apeer70 Flag Hinge

fitted with flag hinges.

Apeer70 doors are









#### Spyhole



Gold

**Apeer44 Butt Hinges** 

fitted with butt hinges. Colour options available.

Apeer44 doors are





Chrome



Black

#### **Glass Options**

With our Murano and Tahoe (RG Codes) glass designs you can co-ordinate the colour of the decorative glass to complement your choice of door colour.







Blue

Blue







Black

Green

Purple

Red

Tahoe











Black

Green

Purple

#### **Backing Glass Options**

All of the door designs (except RG glass codes) featured throughout the brochure can be backed with a range of obscure glass to suit all requirements for energy efficiency, safety and privacy. This is our standard range but we can offer more styles upon request. Please note there may be an additional charge for non standard obscure glass patterns. There is no choice of backing glass for any of the RG glass code designs shown.







Stippolyte or equivalent

Flemish or equivalent

Minster or equivalent







Contour or equivalent



Satin or equivalent

Please note Flemish glass once toughened can have a haze effect in the pattern, this is a normal part of the

Whilst care is taken to ensure that this brochure is as up-to-date and accurate as possible, no responsibility can be taken by New World for any errors or omissions contained herein. In order to meet customer demand New World reserves the right to change the supplier of patterned glass without prior notice.

#### **Fused Tile (FT Codes) Colour Options**

Please note colour changes must be specified on the order form.













<sup>\*</sup> Please note: The fused tiles in Murano and Tahoe glass designs are not an exact match to the door colour. The process in manufacturing all the fused tiles in our designs may lead to small air bubbles being present in the tile. This is a normal part of the fusing process and is acceptable

#### **Sidelights and Toplights**

All decorative glass designs shown in doors with the RG code are available with a choice of sidelight and toplight options as shown. Due to the unique construction of the RG glass it is not possible to create matching sidelights or toplights. RG glass includes: Abstract, Bullseye, Classic, Clarity, Diamond Cut, Dorchester, Elegance, Linear, Matrix, Prairie, Reflections, Royale, Simplicity, Symphony and Tahoe.



Clear on Clear



Gluechip



Satin Backing Glass



Clear on Obscure (choice of six standard glass patterns)



Gluechip Toplight



Sandblasted with Clear Border (SB27)

#### **Dimensions**

Please refer to our Doorbuilder technical manual or website for full sizing details. There are restrictions depending on door style, lock and handle. Door sizes also depend on sidelight and toplight combinations.

#### **Apeer70 Traditional**



#### Lever Handles (Door only inc. frame) Width

808mm - 988mm

#### Height

Stepped Threshold: 2007mm - 2247mm MDS25/80 Threshold: 2008mm - 2248mm Low PVC Threshold: 2019mm - 2259mm Full PVC Threshold: 2035mm - 2275mm

#### **Apeer70 Contemporary**



### Lever Handles (Door only inc. frame)

#### Width

\*702mm - \*1088mm

\*Minimum and maximum width only available on certain styles

#### Height

Stepped Threshold:
\*\*1775mm - 2247mm
MDS25/80 Threshold:
\*\*1776mm - 2248mm
Low PVC Threshold:
\*\*1787mm - 2259mm
Full PVC Threshold:
\*\*1803mm - 2275mm

\*\*Minimum height only available on certain styles



#### Slam Lock (Door only inc. frame)

Escutheon plate only. Bar handles only available on APP1, APP2, APY1 + APY2.

#### Width

812mm - 988mm

#### Height

Stepped Threshold: 2017mm - 2247mm MDS25/80 Threshold: 2018mm - 2248mm Low PVC Threshold: 2029mm - 2259mm Full PVC Threshold: 2045mm - 2275mm

Check Doorbuilder technical manual or website for full size details.



#### Slam Lock (Door only inc. frame)

#### Width

\*706mm - \*1088mm

\*Minimum and maximum width only available on certain styles and is restricted by type of contemporary handle

#### Height

Stepped Threshold: 2017mm - 2247mm MDS25/80 Threshold: 2018mm - 2248mm Low PVC Threshold: 2029mm - 2259mm Full PVC Threshold: 2045mm - 2275mm

Please note letterboxes are restricted on certain heights on Apeer70 Contemporary styles

Check Doorbuilder technical manual or website for full size details.

#### **Apeer70 The Modo Collection**



#### **Lever Handles** (Door only inc. frame)

#### Width

\*722mm - 1088mm

\*Minimum and maximum width only available on certain styles

#### Height

Stepped Threshold: \*\*1929mm - 2247mm MDS25/80 Threshold: \*\*1930mm - 2248mm Low PVC Threshold: \*\*1941mm - 2259mm Full PVC Threshold: \*\*1957mm - 2275mm

\*\*Minimum height only available on certain styles



#### Slam Lock (Door only inc. frame)

#### Width

\*778mm - 1088mm

\*Minimum width only available on certain styles and is restricted by type of contemporary handle

#### Height

Stepped Threshold: 2017mm - 2247mm MDS25/80 Threshold: 2018mm - 2248mm Low PVC Threshold: 2029mm - 2259mm Full PVC Threshold: 2045mm - 2275mm

Check Doorbuilder technical manual or website for full size details.

#### **Apeer44 Traditional**



#### Lever Handles (Door only inc. frame) Width

793mm - 1013mm

#### Height

MDS25/80 Threshold: 2006mm - 2263mm Low PVC Threshold: 2027mm - 2284mm Full PVC Threshold: 2043mm - 2300mm

Apeer44 doors are only available with lever handles.

#### **Threshold Options**

#### Apeer 70



Stepped Aluminium Threshold (25mm)

Distance from bottom of door leaf to bottom of threshold 18mm



Mobility Access Threshold MDS80/2 (15mm)

Distance from bottom of door leaf to bottom of threshold 18mm



Wheelchair Access Threshold MDS25/5/2 (15mm)

Distance from bottom of door leaf to bottom of threshold 18mm



uPVC Full Frame Threshold

Distance from bottom of door leaf to bottom of threshold 43mm



uPVC Low Frame Threshold

Distance from bottom of door leaf to bottom of threshold 27mm

#### Apeer44



Mobility Access Threshold MDS80/2 (15mm)

Distance from bottom of door leaf to bottom of threshold 18mm



Wheelchair Access Threshold MDS25/5/2 (15mm)

Distance from bottom of door leaf to bottom of threshold 18mm



uPVC Full Frame Threshold

Distance from bottom of door leaf to bottom of threshold 56mm



uPVC Low Frame Threshold

Distance from bottom of door leaf to bottom of threshold 42mm

#### **Panel Sizes**

#### Half Panel Sizing

Apeer70 - APHP1 Apeer44 - MOHP1

# 533 642 215 103 215

#### Quarter Panel Sizing

Apeer70 - APQP1 Apeer44 - MOQP1



#### Flat Panel Sizing

Apeer70 - APFE Apeer44 - MOFE



Max width - 430mm Max height - 880mm

Min width - 593mm Min height - 702mm Max width - 900mm Max height - 1000mm Min width - 275mm Min height - 702mm Max width - 550mm Max height - 915mm

#### **Coupling Bar**

All Apeer door and sidelight photos in this brochure are shown with coupling bar.

They are also available as a fully welded option. Carriage surcharge may be applicable.

Please note all doorsets over 1500mm must be coupled for greater rigidity, stability and durability.





#### Installation

Apeer doors should only be fitted by approved installers. To find your nearest installer please email your enquiry through our website with your address. www.apeer.co.uk

#### **Further Technical Information**

For more details on sizes please download the technical manual on our website or on our Door Builder software.

#### **Traditional Door Styles**

Available in Apeer70 double rebate (AP) and Apeer44 single rebate (MO).







APC / MOC



APG / MOG



APL / MOL

APT / MOT



APM / MOM



APY / MOY



APS / MOS

APP4 / MOP4

#### **Contemporary Door Styles**

Only available as Apeer70 double rebate.



APTS0



APTS2



APTS4







APTS18



APTS19







APTS29



APTS30

All traditional styles are available as solid doors with no glass.





New World Woodside Industrial Estate Woodside Road Ballymena, Co. Antrim Northern Ireland BT42 4HX

T: 028 2563 2200 F: 028 2565 9334

T: 048 2563 2200 (ROI) F: 048 2565 9334 (ROI)









Apeer is a registered brand of New World Developments Ltd.

New World reserves the right to make alterations to any of the featured products without prior notice.